

trip inder

With Transfinder's **Tripfinder** application it's easy to submit, track and manage your field trip requests from your favorite browser!

View requests on the **Field Trips** grid or see the status of your trips on the **My Submitted Requests** grid. Use pre-defined **Templates** to make submitting even faster, or start from a blank form to submit a new or unique field trip request.

Enter information such as **Contact**, **Destination**, required **Equipment**, and attach important **Documents** to your request to ensure your Transportation department has the information needed for accurate and safe field trip planning.

1: Log In

Your district will provide you with a URL and the necessary login credentials (**Client ID, User Name, Password**) needed to access Tripfinder. On the login screen enter these credentials.

Check **Remember Me** if you want to save your login credentials.

Click the **Log In** button to begin creating your field trip request.

2: Start a New Field Trip Request

When you first log in, you will find yourself on the **Field Trips** grid. Here you can see all the field trips submitted for your school.

Click the **Submit New Request** button in the top right-hand corner of the page.

Submit New Request

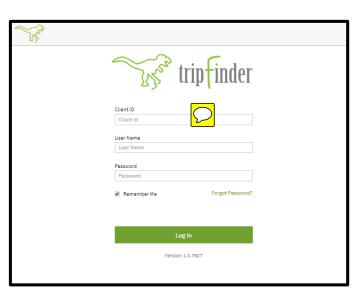
When you click Submit New Request the **Add Field Trip** form will appear.

3: Fill Out Form

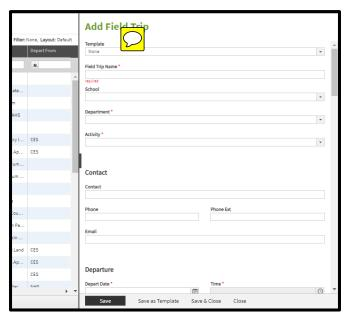
Enter the details for your field trip in the appropriate fields on the **Add Field Trip** form.

Any field with an asterisk (*) is required.

There are different types of fields on the form. Some require a text entry, others will have a drop-down menu to choose from, or a date/time picker.



3	FIELD TRIPS		Submit New Reque				
	■ ■ ■ Σ ■ ■ ¶	Filter: No	Filter: None, D yout: Default (modifie				
۹	Name	School	Destination v	Departure Date	Departure Time	Return Date	Return Time
7	T n.	.н.	.N.	-	- 0	- 10	- 0
	Craig Elementary Pum	CES	Van Cortlandt Park	09/20/2018	9:00 AM	09/20/2018	12:00 PM
t.	USC Football Game	CES	University of South Ca	10/05/2018	6:00 PM	10/05/2018	7:30 PM
	Elementary School AD	CES	Sleeping Beauty Mt	11/09/2018	10:00 AM	11/09/2018	2:00 PM
₿	Elementary School AD	CES	Sleeping Beauty Moun	11/09/2018	9:15 AM	11/09/2018	2:00 PM
	Adirondack Adventure	CES	Sleeping Beauty Moun	11/22/2018	9:00 AM	11/22/2018	2:00 PM
Ð	Schoharie Pumpkin Pa	CES	Schoharie Pumpkin Pa	09/19/2018	6:00 PM	09/19/2018	7:30 PM
	Improv at Proctors	CES	Proctors Theatre	01/07/2019	10:00 AM	01/07/2019	3:00 PM
	Norman Rockwell Mus	CES	Norman Rockwell Mus	11/18/2018	9:01 AM	11/16/2018	2:00 PM
	2 Schoharie Pumpkin	CES	Niskayuna High School	09/19/2018	6:00 PM	09/19/2018	7:30 PM
	Elementary School AD	CES	Lock Mt	11/22/2018	12:00 PM	11/22/2018	4:00 PM
	Trip To K-5 Zip Line	CES	K-2 ZipLine Adventure	11/13/2018	10:00 AM	11/13/2018	2:00 PM
	Beekman Boys Farm	CES	June Farms	09/20/2018	9:00 AM	09/20/2018	3:00 PM
	Pep Band Saturday Fo	CES	Guilderland High School	11/10/2018	7:00 AM	11/10/2018	4:00 PM
	Great Escape - Update	CES	Great Escape	11/10/2018	10:00 AM	11/10/2018	3:00 PM
	Elementary School La	CES	Great Escape	11/09/2018	8:00 AM	11/09/2018	2:00 PM



Log In Screen

Field Trips Grid

Add Field Trip Form

4: Save and Submit

Choose the appropriate save method at the bottom of the form.

Save: Submit your field trip request for approval.

Save as Template: Save the form field entries to auto-populate a request form in the future.

Save & Close: Submit request for approval and close the form.

Close: Exit form without saving or submitting your request.

Save		Save as Template	Save & Clo	se Close
		1		
Filter: None, Layout: Default Depart From	Add Field Tr	ip		
	Field Trip Name *			
ate	required School			
n AHS	Department *			
ry I CES	Activity *		*	
Ap CES	k			
um	Contact			
	Contact			
lou	Phone	Phone Ext		
1 Pa	Email			
cin	Email			
Land CES				
Ap CES				
CES	Departure			
ter NHC	Depart Date *	Time	· · ·	
	Save S	ave as Template Save & Close Close		

Add Field Trip Form: Save Options

5: My Submitted Requests

After saving and submitting your field trip request, navigate to My Submitted Requests to view field trip requests you have submitted. You can easily track your requests through the grid.

Refer to the **Status** column to see the current status of your requests.

You will be able to make edits to your field trip request up until it has been reviewed by the first approver. To edit a request, select the record you want to work with in the grid, right click and select the Edit Trip option from the Right Click Menu.

	🗄 🗄 🗇 🔀 🔠 🖬 🔻 🖹 🗭 Filter: None, Layout: Default							
	Public ID	Status	Name	Depart From	School	School Name		
۳.	.н.	.N.	.N.	.N.	.N.	.N.		
	00057	Level 1 - Request Submitted	Crossgates Mall - Band	NHS	NHS	Niskayuna High School 🔶		
	00059	Level 2 - Request Approved	Mass MoCA Winter Fest	CES	CES	Craig Elementary School		
	00060	Transportation Approved	Karate Demo	CES	CES	Craig Elementary School		
	00061	Transportation Approved	Pumpkin Patch - 2nd		CES	Craig Elementary School		
	00111	Transportation Approved	Saturday Game at Alb	NHS	NHS	Niskayuna High School		
	00112	Transportation Approved	Saturday Game at Alb	NHS	NHS	Niskayuna High School		
	00135	Transportation Approved	Mass MoCA Winter Art	NHS	NHS	Niskayuna High School		
	00138	Transportation Approved	Placid Hills Stables	CES	CES	Craig Elementary School		

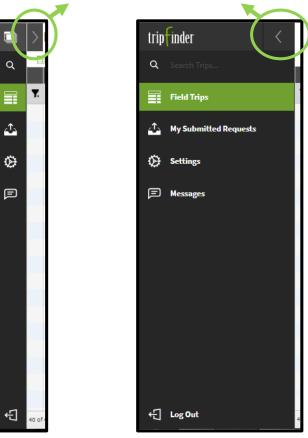
My Submitted Requests Grid

Navigation

Q

The Main Navigation Panel on the left hand side of the screen will allow you to move between the grids and features available in Tripfinder.

You can expand this panel to see the menu labels, collapse it to display only the icons.



Click to expand/collapse panel

Collapsed Navigation

Expanded Navigation



Thanks for using Tripfinder!

Visit us at https://www.transfinder.com

Version 1.0 Created by Transfinder Updated December 12, 2018

